

SMSU Chemistry Program Data

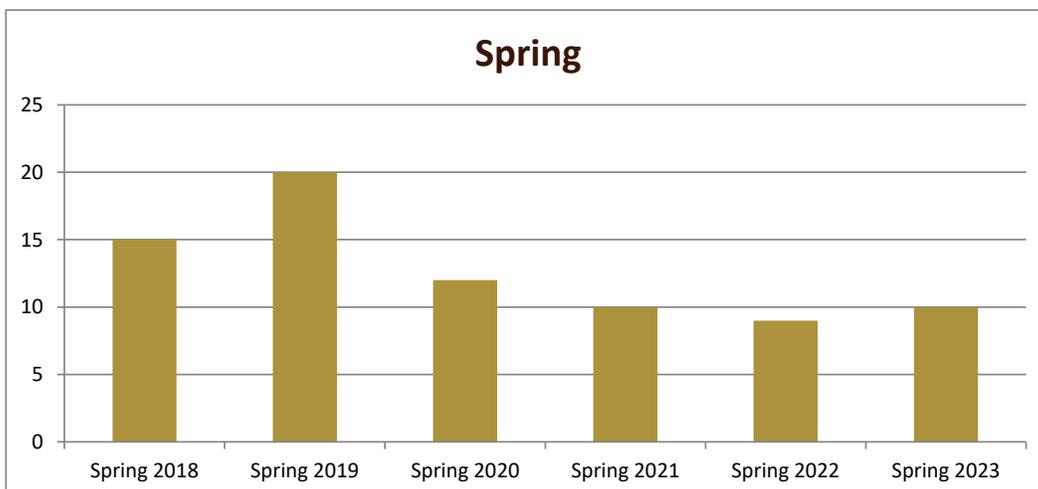
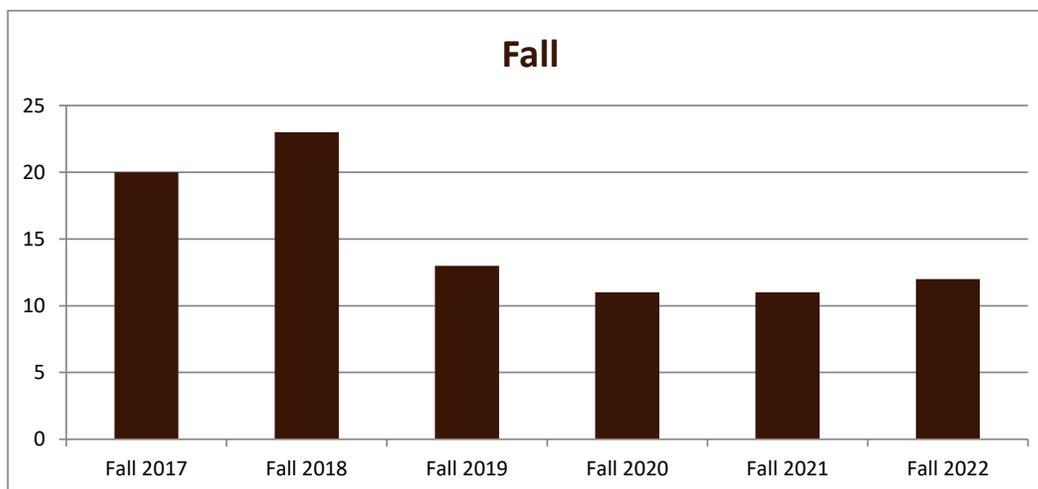
Majors Enrolled

Academic Years 2017-18 to 2022-23

Using Fall Semester data (Fall 2017 to Fall 2022) for Term specific measures



Enrollment by Term						
	2018	2019	2020	2021	2022	2023
Fall	20	23	13	11	11	12
Spring	15	20	12	10	9	10
Summer	5	6	4	2	1	1



SMSU Chemistry Program Data

Majors Enrolled

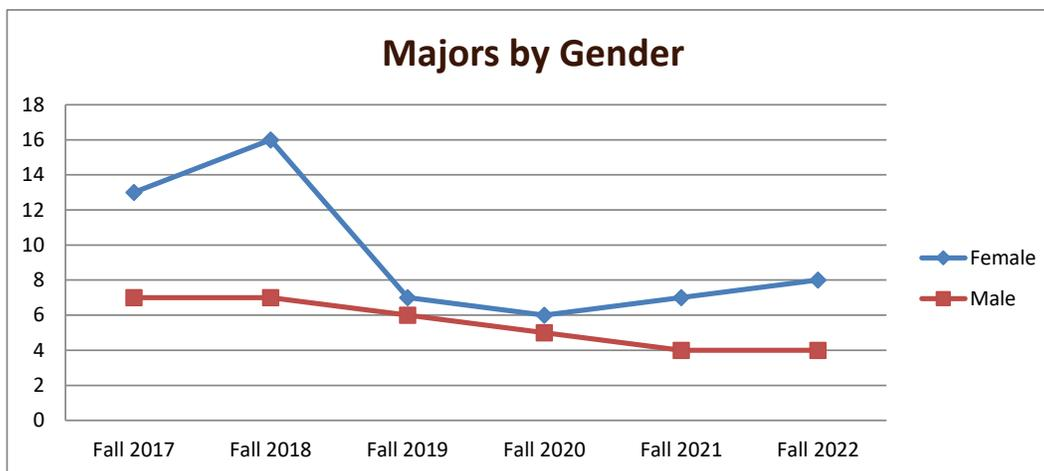
Academic Years 2017-18 to 2022-23

Using Fall Semester data (Fall 2017 to Fall 2022) for Term specific measures



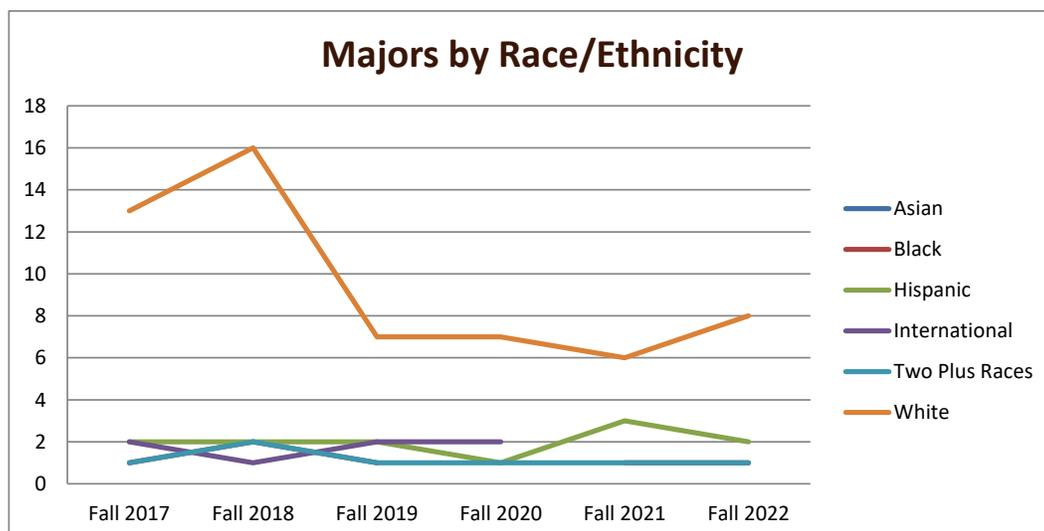
Enrollment by Gender

	Fall 2017	Fall 2018	Fall 2019	Fall 2020	Fall 2021	Fall 2022
Female	13	16	7	6	7	8
Male	7	7	6	5	4	4
Grand Total	20	23	13	11	11	12



Enrollment by Race/Ethnicity

	Fall 2017	Fall 2018	Fall 2019	Fall 2020	Fall 2021	Fall 2022
Asian	1					
Black	1	2	1		1	1
Hispanic	2	2	2	1	3	2
International	2	1	2	2		
Two Plus Races	1	2	1	1	1	1
White	13	16	7	7	6	8
Grand Total	20	23	13	11	11	12



SMSU Chemistry Program Data

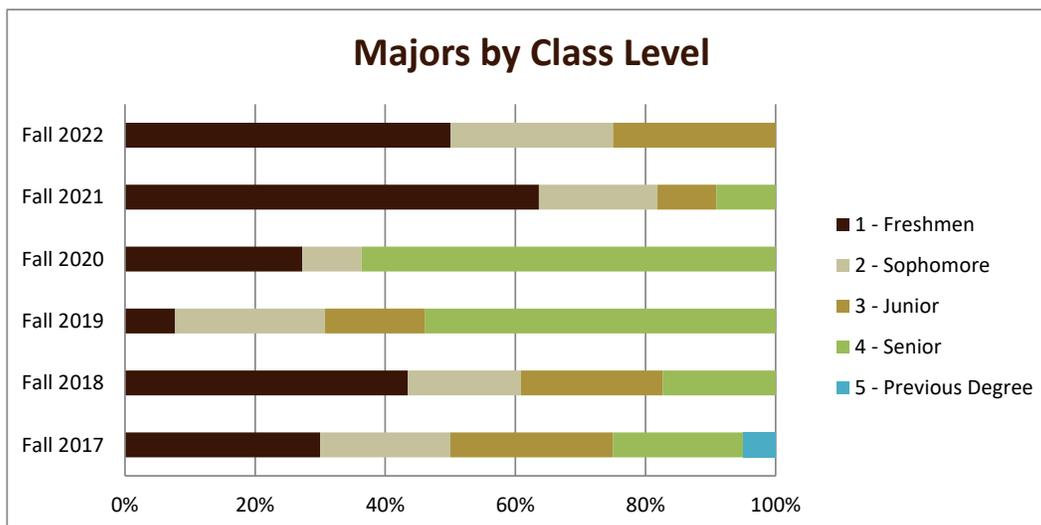
Majors Enrolled

Academic Years 2017-18 to 2022-23

Using Fall Semester data (Fall 2017 to Fall 2022) for Term specific measures



Enrollment by Class						
	Fall 2017	Fall 2018	Fall 2019	Fall 2020	Fall 2021	Fall 2022
1 - Freshmen	6	10	1	3	7	6
2 - Sophomore	4	4	3	1	2	3
3 - Junior	5	5	2		1	3
4 - Senior	4	4	7	7	1	
5 - Previous Degree	1					
Grand Total	20	23	13	11	11	12



SMSU Chemistry Program Data

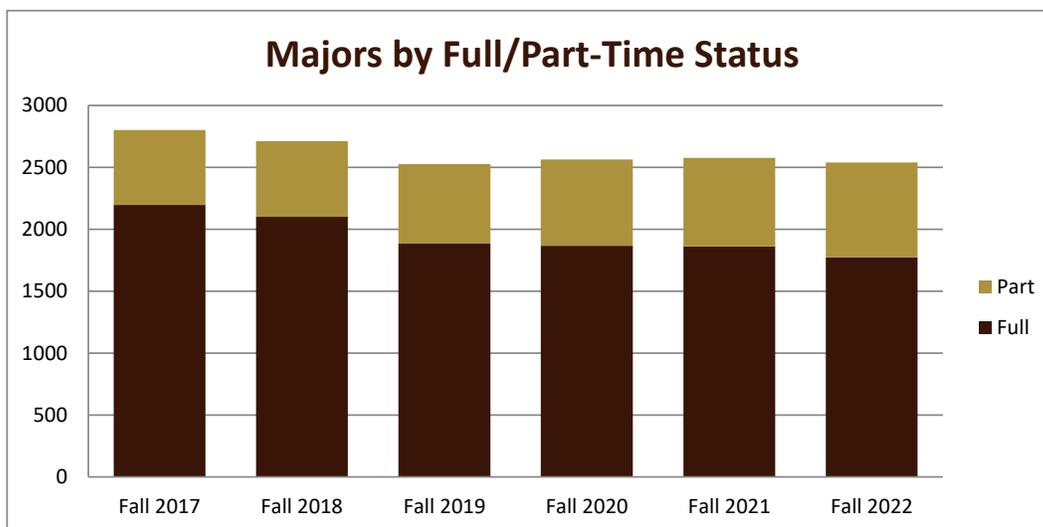
Majors Enrolled

Academic Years 2017-18 to 2022-23

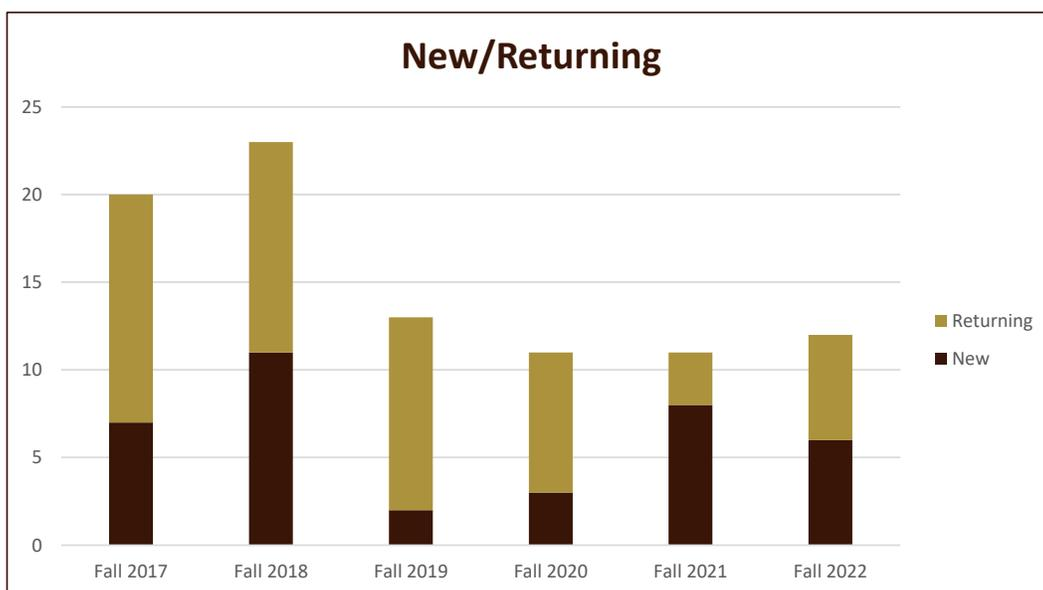
Using Fall Semester data (Fall 2017 to Fall 2022) for Term specific measures



Enrollment by FT/PT						
	Fall 2017	Fall 2018	Fall 2019	Fall 2020	Fall 2021	Fall 2022
Full	20	23	13	9	10	12
Part				2	1	
Grand Total	20	23	13	11	11	12



New/Return Headcount						
	Fall 2017	Fall 2018	Fall 2019	Fall 2020	Fall 2021	Fall 2022
New	7	11	2	3	8	6
Returning	13	12	11	8	3	6
Grand Total	20	23	13	11	11	12



SMSU Chemistry Program Data

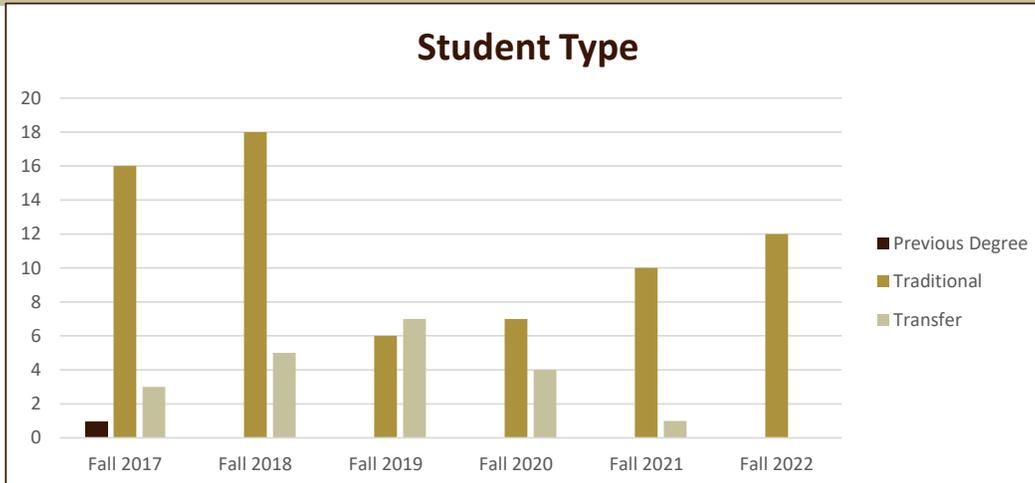
Majors Enrolled

Academic Years 2017-18 to 2022-23

Using Fall Semester data (Fall 2017 to Fall 2022) for Term specific measures



Student Type	Fall 2017	Fall 2018	Fall 2019	Fall 2020	Fall 2021	Fall 2022
Previous Degree	1					
Traditional	16	18	6	7	10	12
Transfer	3	5	7	4	1	
Grand Total	20	23	13	11	11	12



	Fall 2017	Fall 2018	Fall 2019	Fall 2020	Fall 2021	Fall 2022
Program ACT Avg.	24.5	25.7	30.0	27.7	20.6	27.3
SMSU Avg.	21.1	20.7	21.3	20.3	20.7	19.8

	Fall 2017	Fall 2018	Fall 2019	Fall 2020	Fall 2021	Fall 2022
Program H.S. Rank Avg.	74.8	84.9	72.0	36.5	59.8	83.0
SMSU Avg.	56.1	54.4	56.7	57.2	60.8	62.3

	Fall 2017	Fall 2018	Fall 2019	Fall 2020	Fall 2021	Fall 2022
Program Avg. GPA	2.71	3.73	3.41	3.33	4.00	3.45
SMSU Avg.	2.68	2.93	3.01	3.02	3.15	3.4

	Fall 2017	Fall 2018	Fall 2019	Fall 2020	Fall 2021	Fall 2022
Program Avg. Credits	14.29	15.73	14.00	15.67	14.75	15.50
SMSU Avg.	14.85	15.15	14.93	15.13	14.49	15.1